By the Numbers: Pondera County

A comparison of Pondera County in five proposed redistricting plans

Montana Districting and Apportionment Commission Post Office Box 201706 Helena, MT 59620-1706

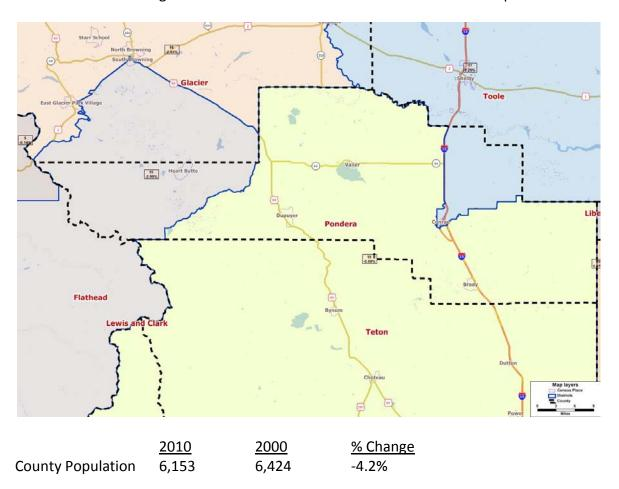
> Phone: 406-444-5367 Fax: 406-444-3036

Email: <u>districting@mt.gov</u>
Website: <u>www.leg.mt.gov/districting</u>



Communities Plan

Theme: Integrates Montana communities of interest within multiple criteria



Proposed Districts: 3 total

| Proposed District | Total Population | Deviation* | # of People in District |
|-------------------|------------------|------------|-------------------------|
| Number | | | from Pondera County |
| 15 | 9,598 | -2.99% | 748 |
| 17 | 9,919 | 0.25% | 2,842 |
| 18 | 9,885 | -0.09% | 2,563 |

^{*}Ideal house district size after 2010 Census: 9,894 people

Other counties included in proposed house district (# of people)

15 - Flathead (5), Glacier (2,042), Lake (6,803)

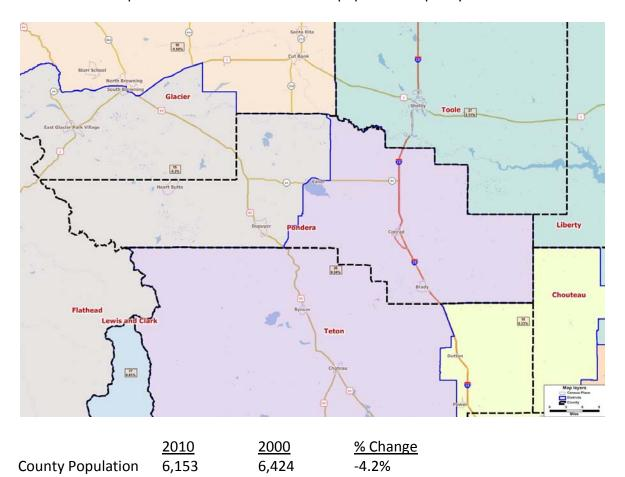
17 - Glacier (1,753), Toole (5,324)

18 – Lewis and Clark (1,249), Teton (6,073)



Deviation Plan

Theme: Emphasize the criterion on relative population equality between the districts



Proposed Districts: 2 total

| Proposed District Number | Total Population | Deviation* | # of People in District from Pondera County |
|-----------------------------|------------------|------------|--|
| 15 | 9,874 | -0.20% | 1,490 |
| 26 | 9,928 | 0.34% | 4,663 |

^{*}Ideal house district size after 2010 Census: 9,894 people

Other counties included in proposed house district (# of people)

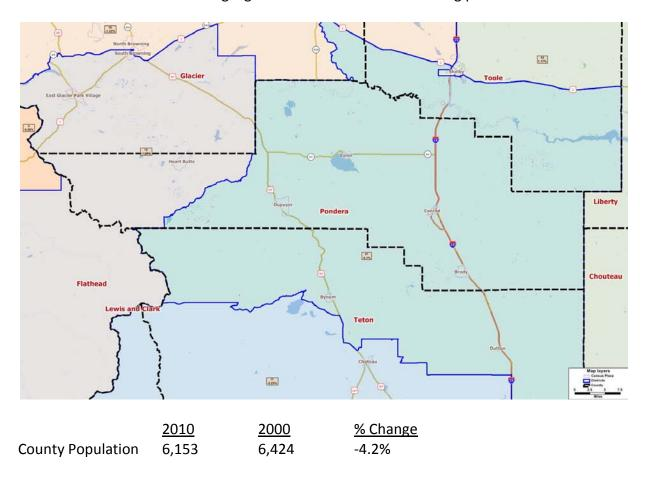
15 – Flathead (953), Glacier (3,573), Lake (3,858)

26 - Teton (5,265)



Existing Plan

Theme: Use the existing legislative district lines as a starting point for new lines



Proposed Districts: 2 total

| Proposed District Number | Total Population | Deviation* | # of People in District from Pondera County |
|-----------------------------|------------------|------------|---|
| 15 | 9,766 | -1.29% | 748 |
| 27 | 9,884 | -0.10% | 5,405 |

^{*}Ideal house district size after 2010 Census: 9,894 people

Other counties included in proposed house district (# of people)

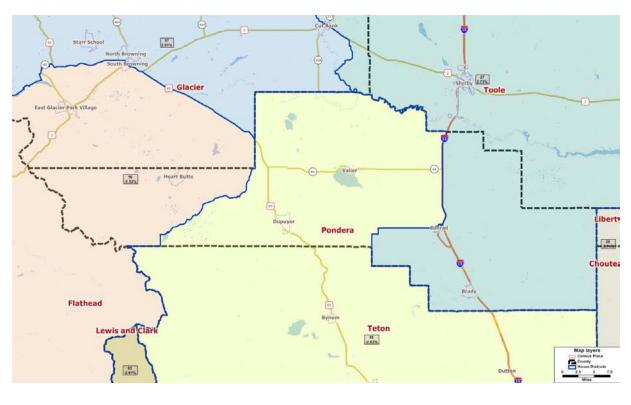
15 – Flathead (5), Glacier (2,148), Lake (6,813), Missoula (52)

27 – Glacier (2,506), Teton (1,536), Toole (437)



Subdivision Plan

Theme: Attempt to keep political subdivisions intact



 2010
 2000
 % Change

 County Population
 6,153
 6,424
 -4.2%

Proposed Districts: 3 total

| Proposed District Number | Total Population | Deviation* | # of People in District from Pondera County |
|-----------------------------|------------------|------------|---|
| 16 | 9,645 | -2.52% | 748 |
| 18 | 9,634 | -2.63% | 1,891 |
| 27 | 10,164 | 2.73% | 3,514 |

^{*}Ideal house district size after 2010 Census: 9,894 people

Other counties included in proposed house district (# of people)

16 - Flathead (168), Glacier (1,891), Lake (6,838)

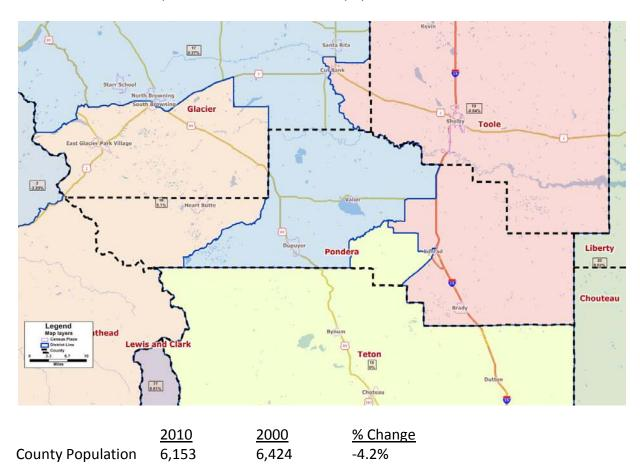
18 - Cascade (1,670), Teton (6,073)

27 - Glacier (1,326), Toole (5,324)



Urban Rural Plan

Theme: Emphasize clear lines between population centers and rural areas



Proposed Districts: 4 total

| Proposed District Number | Total Population | Deviation* | # of People in District from Pondera County |
|-----------------------------|------------------|------------|---|
| 16 | 9,904 | 0.10% | 748 |
| 17 | 9,921 | 0.27% | 1,655 |
| 18 | 9,894 | 0.00% | 2,340 |
| 19 | 9,890 | -0.04% | 1,410 |

^{*}Ideal house district size after 2010 Census: 9,894 people

Other counties included in proposed house district (# of people)

16 - Flathead (65), Glacier (1,977), Lake (7,114)

17 - Glacier (8,266)

18 - Cascade (1,481), Teton (6,073)

19 - Glacier (3,156), Toole (5,324)

