## **Montana Board of Veterans Affairs**


"The people declare that Montana servicemen, servicewomen, and veterans may be given special considerations determined by the legislature"

Article II, Section 35, Montana Constitution

## Biennial Report - July 1, 2014

Prepared by: Joe Foster, 324-3741, jofoster@mt.gov

Administrator – MT Veterans Affairs Division



## **Montana Board of Veterans Affairs**

- Mission and Composition -

Mission: Oversee the State of Montana's provision of veterans services, as provided by the Montana Veterans Affairs Division.

## <> 20 members; 11 voting, 9 non-voting.

- + <u>11 voting members</u>; 10 appointed by Governor, 1 appointed by Montana's eight Tribal Councils (consensus).
  - 5 represent geographic regions of the state. \*
  - 1 is an "at-large" veterans' representative. \*
  - 1 is the Native American veterans' representative. \*
  - 1 is Montana's Tribal Councils' consensus appointee. \*
  - 3 have training, experience or education related to veteran issues.
- \* Must be an honorably discharged veteran.
  - + <u>9 non-voting members</u> representing: Governor's Office of Indian Affairs / State Dept. of Military Affairs / State Dept. of Public Health and Human Services / U.S. Dept. of Veterans Affairs / U.S. Dept. of Labor / Montana's Congressional Delegation (3) / State Administration and Veterans Affairs Interim Committee.

# Montana Veterans Affairs Division - Mission -

Promote the general welfare of Montana veterans and their families.

#### THRU:

- Establishment of a statewide network of service for military veterans and their families.
- Provision of services and assistance for all Montana veterans and surviving spouses and dependents; in coordination with associated federal and state agencies, veterans services organizations, private organizations and individuals.
- Management, operation and maintenance of Montana's state veterans cemetery program.
- Assist and advise the general public, governmental agencies, and elected officials regarding veterans services, programs, initiatives and policy.

### - Major Program Initiatives in FY13/14 -

#### **Veterans Services Outreach:**

- ◆ Board of Veterans Affairs Six meetings conducted: 3 in Helena, 1 in Butte, and 2 via teleconference. All supporting the Governor's energy conservation efforts.
- ◆ <u>Community Outreach</u> 10 veterans service office locations with consistent, statewide outreach services provided to 40+ Montana communities, state institutions and Tribal Nations.
- <u>Media</u> Agency website including service office/cemeteries contact information and outreach schedules, Board meeting minutes, federal VA contact information and "feature" items. Fielded Facebook connection to agency.

#### **State Veterans Cemetery Program:**

- ♦ Western Montana State Veterans Cemetery (Missoula) \$507,000 improvement construction project completed (960 niche columbaria complex). VA grant funded.
- ◆ Montana State Veterans Cemetery (Fort Harrison) \$1.7 million improvement construction project completed (800 niche columbaria complex, committal shelter, entrance features, fenced/paved equipment compound, roads). VA grant funded.
- ♦ Western Montana State Veterans Cemetery (Missoula) Inaugural inspection by National Cemetery Administration IAW national veteran cemetery standards yielded superior rating; cemetery qualifies for National Shrine Status.

#### **Veterans Services Operations:**

- <u>VetraSpek</u> Fielded state-of-the-art benefit claims production and electronic submission operating system; enhances the speed/accuracy/security of claim products. Federal VA approved for integration into its "D2D" initiative.
- ♦ <u>Veterans of Foreign Wars</u> As requested and approved by the Montana VFW veterans organization, the division is absorbing the VFW's veterans services (claims production) program. Division service officers in process of formal VFW accreditation, and division is requesting resource augmentation.

- Organization -

Organizational Personnel and Facility Locations

**29 FTE:** 1 - administrator

1 - office manager

1 - administrative/veterans services assistant

21 - veterans services officers

5 - veteran cemetery program

#### 10 Veterans Services Offices:

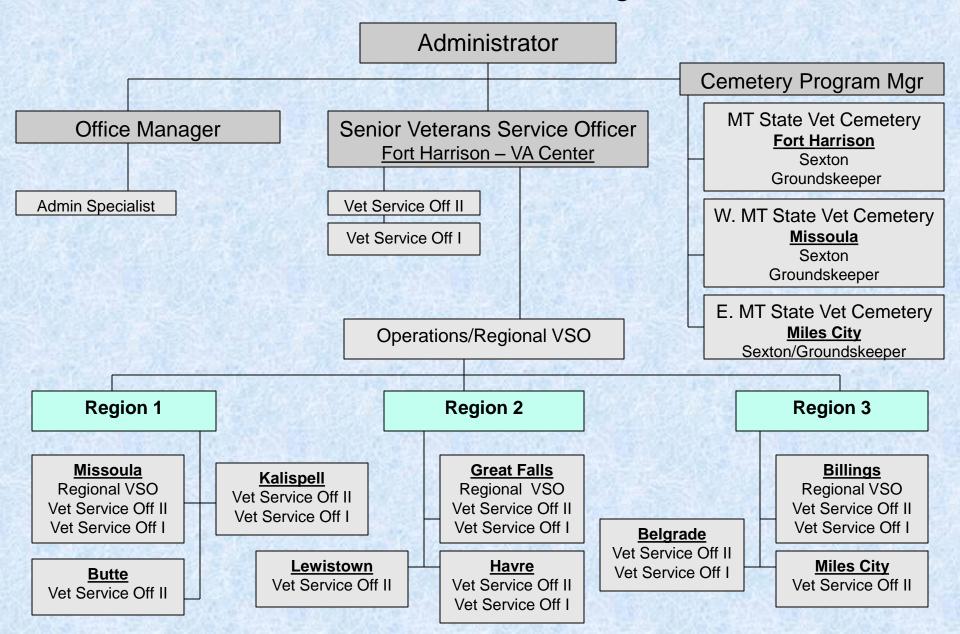
Belgrade – Billings – Butte – Great Falls – Havre – Helena Kalispell – Lewistown – Miles City – Missoula

#### 3 State Veterans Cemeteries:

Montana State Veterans Cemetery – Fort Harrison (Helena) Eastern Montana State Veterans Cemetery – Miles City Western Montana State Veterans Cemetery – Missoula

**Administration Office:** Fort Harrison (MT National Guard HQ)

## Montana Veterans Affairs Division Organizational Chart



## Montana Veterans Affairs Division - Veterans Service Offices and Cemeteries -

#### **Veterans Service Offices:**

Belgrade

350 Airport Road

388-4601

**Billings** 

2795 Enterprise Ave.

248-8579

**Butte** 

600 Gilman Ave.

533-0910

**Great Falls** 

600 Central Plaza, #300

452-2265

Montana State Veterans Cemetery

Ft. Harrison (near Helena)

324-3742

Havre

232 1st Street W. 505 West Main, Ste. 217

265-4225

Helena

Ft. Harrison VA Center

495-2081

Kalispell

2989 Hwy 93 North

755-3795

Lewistown

538-3174

Miles City

210 S. Winchester

874-5869

Missoula

1911 Tower Road

542-2501

**State Veterans Cemeteries:** 

Eastern Montana State Veterans Cemetery

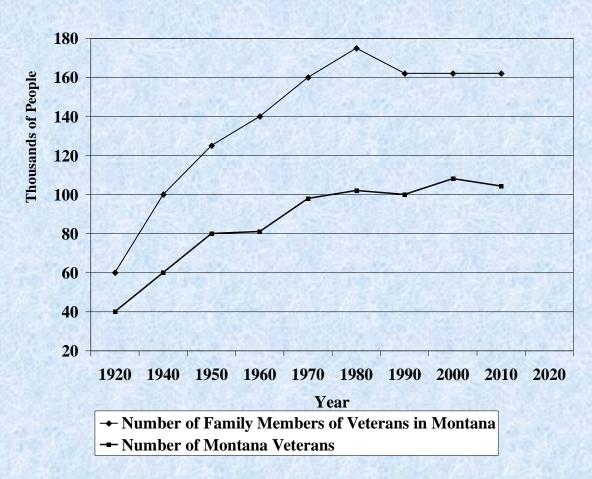
Miles City

853-6963

Western Montana State Veterans Cemetery

Missoula - 531-1105

- Montana Veterans and Family Members -



Statistics as of <u>2007 VetPop</u> – *U.S. Dept. of Veterans Affairs* 

#2 Per Capita – Montana's veteran population national ranking.

Veterans

Montana 104,391

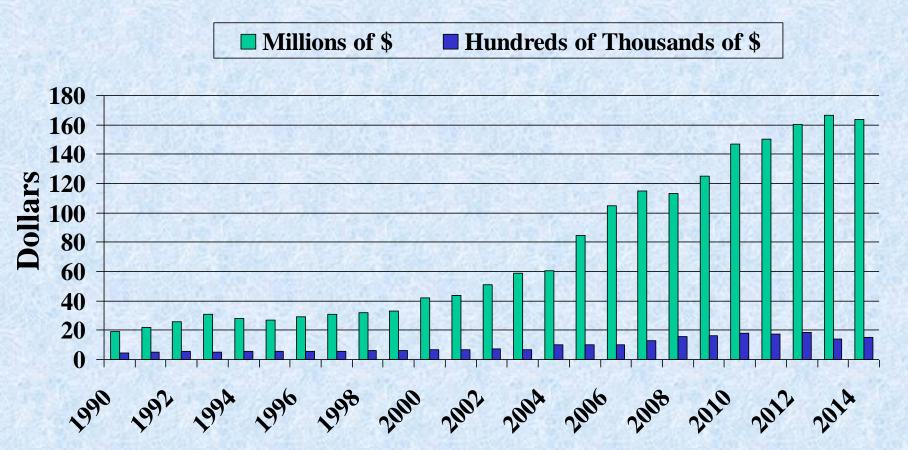
See Report's Map for County-Level Veteran Populations

NOTE: Veteran family members statistics no longer available.

- Economic Impact of Agency Work Effort -

For every \$1 of state <u>General/Special Fund</u> invested into the <u>Veterans Services Program</u>, agency staff attained \$107 in federal VA monetary payments to Montana veterans.

FY14 MVAD Budget (blue) = \$1,528,618 FY14 Fed VA Payments (green) = \$163,596,310



#### - State Veteran Cemeteries -

Montana State Veterans Cemetery – Fort Harrison / Est. 1988

Fiscal Year	<u>Burials</u>
2013	178
2014	176

Total since 1988: 3389

Eastern Montana State Veterans Cemetery - Miles City / Est. 2002

Fiscal Year	<u>Burials</u>
2013	45
2014	32

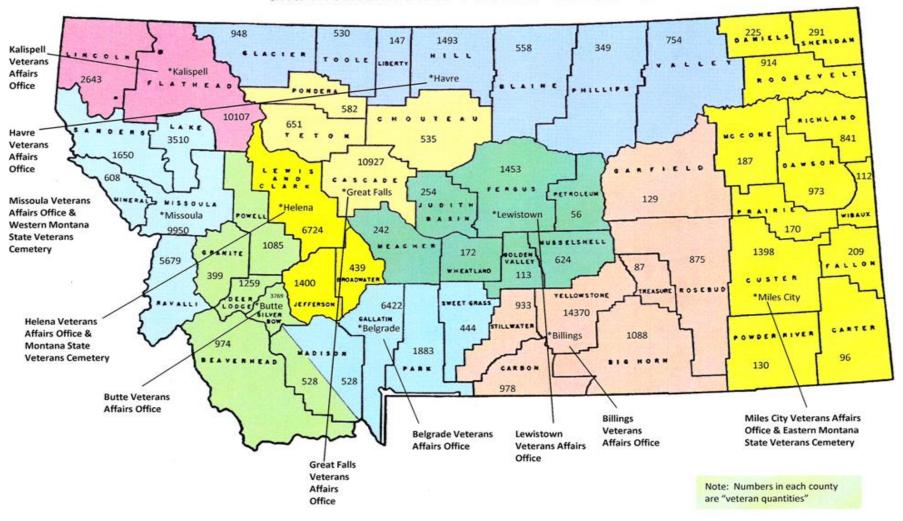
Total since 2002: 457

Western Montana State Veterans Cemetery - Missoula / Est. 2008

Fiscal Year	Burials
2013	135
2014	125

Total since 2008: 765

# Montana Veterans Affairs Division Services Offices and Montana State Veterans Cemeteries



Expenditures         Personal Services         Salaries         Regular       \$759,315       \$716,428       \$834,394         Overtime       1,542       0       0         Sick Leave       19,529       26,861       39,970         Vacation       42,422       51,310       47,768         Holiday       33,312       36,125       37,000         Holidays Worked       671       107       738         Termination Pay - Sick Leave       705       14,736       538         Termination Pay - Vacation       2,043       21,891       5,762         FSLA Comp Time Payout       976       734       334         VEBA Sick Leave Payout       1,126       0       0         Compensatory Time Taken       16,600       18,361       18,531         Total Salaries       878,241       886,554       985,034       944,	Budgeted* FY 2015	
Salaries       Regular       \$759,315       \$716,428       \$834,394         Overtime       1,542       0       0         Sick Leave       19,529       26,861       39,970         Vacation       42,422       51,310       47,768         Holiday       33,312       36,125       37,000         Holidays Worked       671       107       738         Termination Pay - Sick Leave       705       14,736       538         Termination Pay - Vacation       2,043       21,891       5,762         FSLA Comp Time Payout       976       734       334         VEBA Sick Leave Payout       1,126       0       0         Compensatory Time Taken       16,600       18,361       18,531         Total Salaries       878,241       886,554       985,034       944,		
Regular       \$759,315       \$716,428       \$834,394         Overtime       1,542       0       0         Sick Leave       19,529       26,861       39,970         Vacation       42,422       51,310       47,768         Holiday       33,312       36,125       37,000         Holidays Worked       671       107       738         Termination Pay - Sick Leave       705       14,736       538         Termination Pay - Vacation       2,043       21,891       5,762         FSLA Comp Time Payout       976       734       334         VEBA Sick Leave Payout       1,126       0       0         Compensatory Time Taken       16,600       18,361       18,531         Total Salaries       878,241       886,554       985,034       944,		
Overtime       1,542       0       0         Sick Leave       19,529       26,861       39,970         Vacation       42,422       51,310       47,768         Holiday       33,312       36,125       37,000         Holidays Worked       671       107       738         Termination Pay - Sick Leave       705       14,736       538         Termination Pay - Vacation       2,043       21,891       5,762         FSLA Comp Time Payout       976       734       334         VEBA Sick Leave Payout       1,126       0       0         Compensatory Time Taken       16,600       18,361       18,531         Total Salaries       878,241       886,554       985,034       944,	\$0	
Sick Leave       19,529       26,861       39,970         Vacation       42,422       51,310       47,768         Holiday       33,312       36,125       37,000         Holidays Worked       671       107       738         Termination Pay - Sick Leave       705       14,736       538         Termination Pay - Vacation       2,043       21,891       5,762         FSLA Comp Time Payout       976       734       334         VEBA Sick Leave Payout       1,126       0       0         Compensatory Time Taken       16,600       18,361       18,531         Total Salaries       878,241       886,554       985,034       944,	0	
Vacation       42,422       51,310       47,768         Holiday       33,312       36,125       37,000         Holidays Worked       671       107       738         Termination Pay - Sick Leave       705       14,736       538         Termination Pay - Vacation       2,043       21,891       5,762         FSLA Comp Time Payout       976       734       334         VEBA Sick Leave Payout       1,126       0       0         Compensatory Time Taken       16,600       18,361       18,531         Total Salaries       878,241       886,554       985,034       944,	0	
Holiday       33,312       36,125       37,000         Holidays Worked       671       107       738         Termination Pay - Sick Leave       705       14,736       538         Termination Pay - Vacation       2,043       21,891       5,762         FSLA Comp Time Payout       976       734       334         VEBA Sick Leave Payout       1,126       0       0         Compensatory Time Taken       16,600       18,361       18,531         Total Salaries       878,241       886,554       985,034       944,	0	
Holidays Worked       671       107       738         Termination Pay - Sick Leave       705       14,736       538         Termination Pay - Vacation       2,043       21,891       5,762         FSLA Comp Time Payout       976       734       334         VEBA Sick Leave Payout       1,126       0       0         Compensatory Time Taken       16,600       18,361       18,531         Total Salaries       878,241       886,554       985,034       944,	0	
Termination Pay - Sick Leave       705       14,736       538         Termination Pay - Vacation       2,043       21,891       5,762         FSLA Comp Time Payout       976       734       334         VEBA Sick Leave Payout       1,126       0       0         Compensatory Time Taken       16,600       18,361       18,531         Total Salaries       878,241       886,554       985,034       944,	0	
Termination Pay - Vacation       2,043       21,891       5,762         FSLA Comp Time Payout       976       734       334         VEBA Sick Leave Payout       1,126       0       0         Compensatory Time Taken       16,600       18,361       18,531         Total Salaries       878,241       886,554       985,034       944,	0	
FSLA Comp Time Payout       976       734       334         VEBA Sick Leave Payout       1,126       0       0         Compensatory Time Taken       16,600       18,361       18,531         Total Salaries       878,241       886,554       985,034       944,	0	
VEBA Sick Leave Payout       1,126       0       0         Compensatory Time Taken       16,600       18,361       18,531         Total Salaries       878,241       886,554       985,034       944,	0	
Compensatory Time Taken       16,600       18,361       18,531         Total Salaries       878,241       886,554       985,034       944,	0	
Total Salaries 878,241 886,554 985,034 944,	0	
Employee Benefits	233	
FICA 65,616 66,015 73,219	0	
Retirement - Other 63,086 63,881 80,519	0	
Group Insurance 205,973 186,549 215,314	0	
Workers Compensation Insur 6,980 6,905 6,976	0	
State Fund Dividend-NONBUDG -96 -435 -513	0	
Medicare Tax 152 0 0	0	
State Unemployment Tax 2,239 3,112 4,338	0	
Total Employee Benefits 343,950 326,026 379,853 360,	179	
Personal Services - Other		
Compensated Absences-Nonbudget 50,010 -48,158 30,106	0	
Total Personal Services - Other 50,010 -48,158 30,106	0	
	3	
Total Personal Services 1,272,201 1,164,422 1,394,994 1,304,	418	

	Actual	Actual	Actual	Budgeted*	
	FY 2012	FY 2013	FY 2014	FY 2015	
Operating Expenses					
Other Services					
Insurance & Bonds		7,481	7,672	9,862	9,688
Caretaker Services/Other		179	90	90	180
Warrant Writing Services		113	121	128	247
HRIS Service Fees		1,481	1,724	4,868	5,956
Workers' Comp Program Fees		116	215	499	500
Audit Fees		1,890	788	1,975	0
Security Protection		66	6	22	66
SABHRS Administrative Costs		627	645	1,260	1,202
Printing/Pub & Graphics		773	600	0	773
ITSD Server Hosting Services		0	0	107	0
ITSD Application Hosting Servi				29	0
ITSD EMail Services		225	202	75	224
ITSD Enterprise Services		2,331	1,893	1,357	2,331
ITSD Fixed Cost Account		0	0	0	4,879
Total Other Services		15,281	13,955	20,271	26,046
Compliant of the state of the s					
Supplies & Materials  Agricultural		555	0	0	555
		52	0	0	52
Clothing & Personal		183	0		0
Printing				163	
Gasoline		0	-777	0	0
Books & Reference Materials		5,607	3,570	2,351	5,607
Shop Supplies/Tools/Minr Equip		0	479	0	0
Paper/Non-State Provider		1,926	792	664	1,926
Ofc Supplies/Central Stores		541	0	0	541
Minor Equipment-Office Equip		1,545	791	1,700	1,545
Office Sup/Minor Equip-NonStat		8,141	7,798	25,122	8,222
Minor Equip - Comp Hardware		6,850	8,787	15,322	6,850
Minor Software.		260	1,015	1,672	220
Janitorial/Central Stores		40	0	0	40
ITSD Asset Broker		428	857	713	428
Total Supplies and Materials		26,128	23,311	47,706	25,986
Communications					
Postage & Mailing		5,480	9,048	3,607	5,770
Messenger Services - D Of A		180	180	250	250
Post Office Box Rental		366	500	252	366
Advertising - Non Recruiting		0	1,170	338	0
Cellular Phones		1,181	1,262	2,013	1,182
Telephone Equip Crg/Non-D Of A		20,738	22,162	18,537	20,737
Telephone Equip Maintenance		0	0	70	0
Internet Services/Non DofA		91	902	2,775	92
Private Cell Phones		200	1,539	840	200
ITSD Voice Services		79	13	0	79
ITSD Network Services		2,213	1,607	1,490	2,213
ITSD Long Distance Services		778	677	451	779
Total Communications		31,306	39,060	30,624	31,668

	Actual	Actual	Actual	Budgeted*	
	FY 2012	FY 2013	FY 2014	FY 2015	
Travel					
In-State Personal Car Mileage		1,401	868	834	1,401
In-State Aircraft Rental		0	5	0	(
In-State State Motor Pool		1,558	982	656	1,511
In-State No Receipt Lodging		264	0 1,699	180	264
In-State Meals		2,276		1,389	2,276
In-State Lodging		7,507		4,197	5,868
In-State Meals Overnight		2,823	1,926	2,090	2,823
Out-Of-State Personal Car Mlge		180	0	302	180
Out-Of-State Commercial Trans		881	424	570	883
Out-Of-State Lodging		1,410	0	698	1,410
Out-Of-State Meals-Overnight		410	0	321	410
In-State Pers Car Mile-Trng		455	0	65	455
In-State Comm Trans-Training		0	0	1,501	
In-State No Rceipt Lodg Trng		36	0	48	36
In-State Meals-Training		6	0	0	6
In-State Lodging-Training		1,036	0	1,964	1,036
In-State Meals Overnite-Trng		2,477	80	1,620	2,477
Out-Of-State Com Trans-Trng	3,629		1,858	2,834	3,628
Out-Of-State No Rcpt Lodg Trng	0		0	12	(
Out-Of-State Lodging-Training	1,656		1,397	1,684	1,657
Out-Of-State Meals Ovrnit-Trng	1,207		1,147	721	1,207
Non-Employee Travel - Mileage	3,575		4,256	4,180	3,575
Non-Employee Travel - Meals	361		367	360	361
Non-Employee In-State Lodging	905		296	920	904
Total Travel		34,054	20,486	27,146	32,366
Rent		906	067	806	007
Office Equipment		806	967		807
Motor Pool Leased Vehicles		45,538	45,321	27,041	44,177
Meeting Rooms		0	0	100	10.076
Rent/Non-State Bldgs.		19,078	19,974	21,223	19,079
Total Rent		65,422	66,263	49,170	64,063
<u>Utilities</u>					
Electricity		0	89	0	
Natural Gas		10	128	0	
Garbage & Trash Removal		0	0	25	
Total Utilities		10	217	25	-
Repair & Maintenance					
Buildings & Grounds		95	0	0	95
Office Equipment		243	0	147	243
Vehicles - Passenger		88	0	0	88
Vehicles - Other Than Pass		0	0	0	
		0	0	110	
Tires & Tubes					
Tires & Tubes  Maintenance Contracts		4,373	4,782	5,982	4,373

	Actual Actual FY 2012 FY 2013		Actua FY 203		Budgeted* FY 2015	
Other Expenses	112012	112013	1120		12013	
Dues	8	00	800	800	800	
Education/Training Costs	2,1	94	100	396	2,194	
Rewards	368		126	117	368	
Meetings/Conference Costs	321		99	539	321	
Licenses	4	84	0	0	484	
Charitable Contributions	4,2	.00	4,200	4,200	4,200	
Parking Fees	5	27	206	234	527	
Procurement Card Default	0		0	10	-1	
Total Other Expenses	8,894		5,532	6,296	8,893	
Unallocated Operating Expenses		0	0	0	150,428	
Total Operating Expenses	185,8	93	173,605	187,477	344,256	
Grants						
To Professional Societies		0	0	180,000	180,000	
					44 000 000	
Total Expenditures	\$1,458,0	94	\$1,338,027	\$1,762,470	\$1,828,674	
Funding						
General Fund	\$884,5	88	\$884,190	\$1,097,834	\$1,065,664	
State Special Revenues	573,5		453,837	664,636	763,010	
Total Funding	\$1,458,0		\$1,338,027	\$1,762,470	\$1,828,674	

<sup>\*</sup> The legislature budgets programs at 1st level expenditures or an amount for total personal services, total operating expenses, and total grants.