

General Fund Revenue Update 2013 Biennium



February 17, 2012

A report to the Revenue and Transportation Interim Committee





Legislative Fiscal Division





Presentation Outline

- > Current Revenue Trends
- **➤ Discussion of Selected Tax Sources**
- > 2013 Biennium Ending Fund Balance
- > Summary





Legislative Fiscal Division





Fiscal 2012 To Date Summary General Fund Revenue Comparison

Through January FY 2011

\$ 1,009.9 M

Through January FY 2012

\$ 1,080.7 M

Current Change and Rate (7 months)

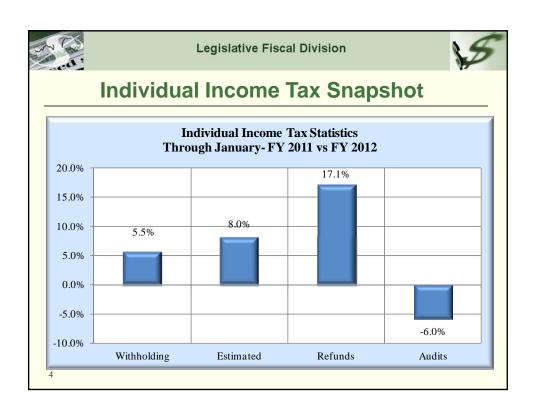
70.8 M 7.01%

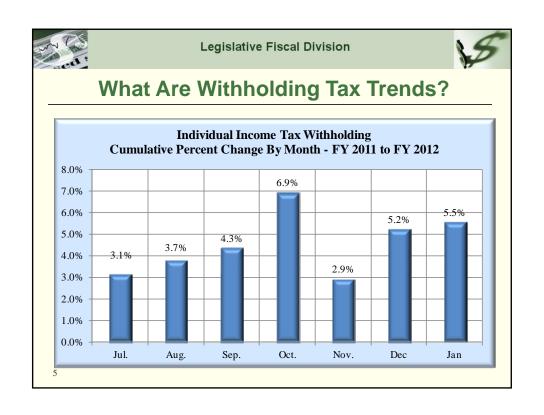
HJ 2* Growth and Rate (Full Year)

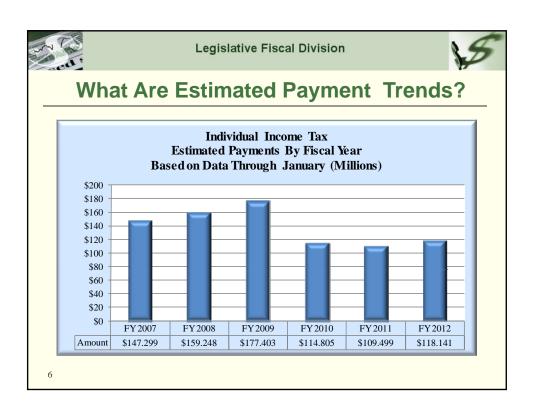
\$ 3.1 M 0.17%

* Legislature's Revenue Estimating Resolution











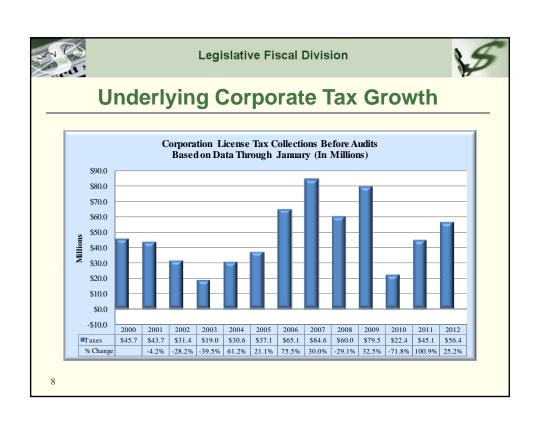
Legislative Fiscal Division

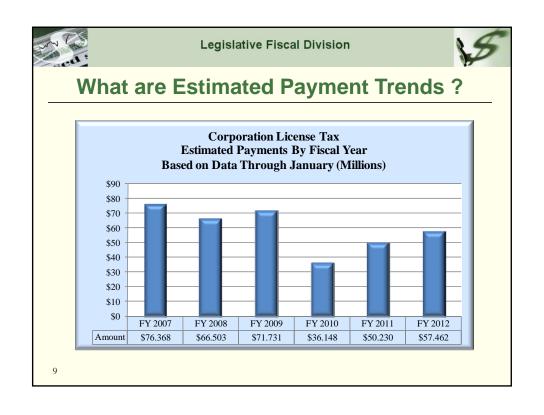


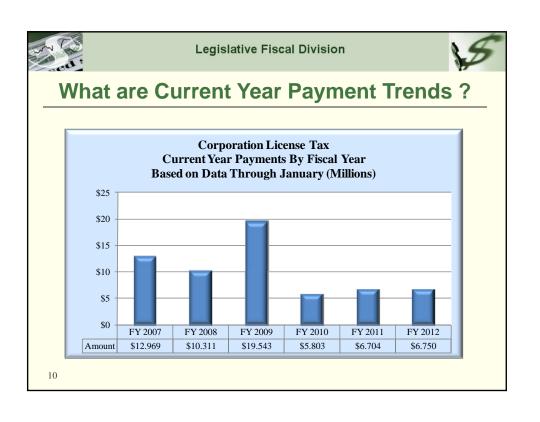


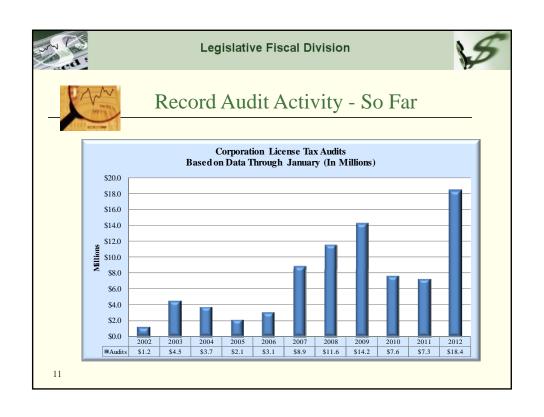
Individual Income Tax

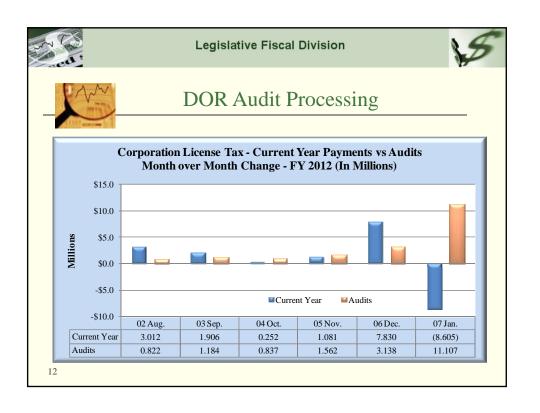
Individual Income Tax Comparison						
	1/31/2011	1/31/2012		Percent		
Revenue Code & Description	Fiscal 2011	Fiscal 2012	Difference	Change		
510101 Withholding Tax	379,345,769.94	400,220,098.38	20,874,328.44	5.50%		
510482 Mineral Royalty WH Tax	7,420,131.40	7,454,853.09	34,721.69	0.47%		
510111 Fiduciary Estimated Income Tax	2,369,230.51	2,686,279.44	317,048.93	13.38%		
510102 Estimated Tax	109,499,336.24	118,141,387.39	8,642,051.15	7.89%		
510103 Current Year I/T	6,098,814.29	14,233,168.63	8,134,354.34	133.38%		
510105 Income Tax - Audit Collections	14,416,955.00	13,548,019.00	(868,936.00)	-6.03%		
510106 Income Tax Refunds	54,828,916.29	64,208,269.46	9,379,353.17	17.11%		
Income Tax Refunds Adjustment	0.00	0.00	0.00	0.00%		
Totals	\$573,979,153.67	\$620,492,075.39	\$46,512,921.72	8.10%		
Percent of Actual/Estimated	70.33%	76.67%				













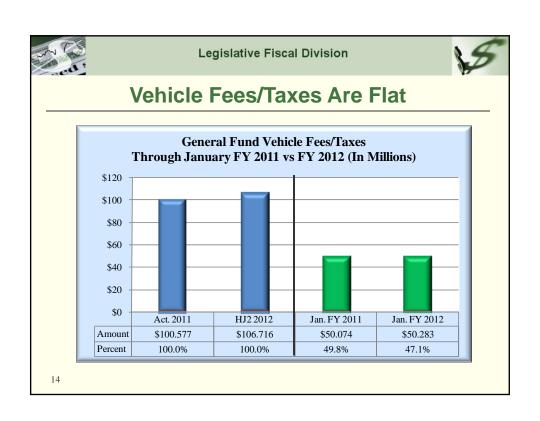
Legislative Fiscal Division

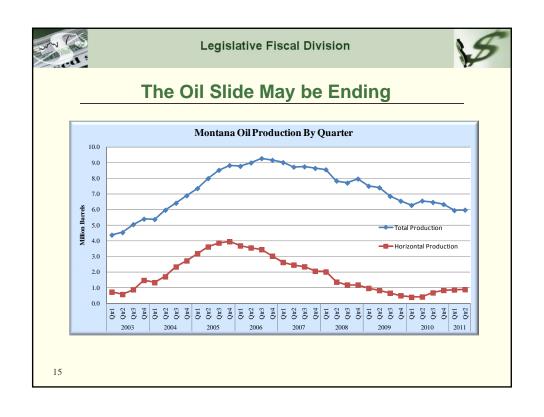


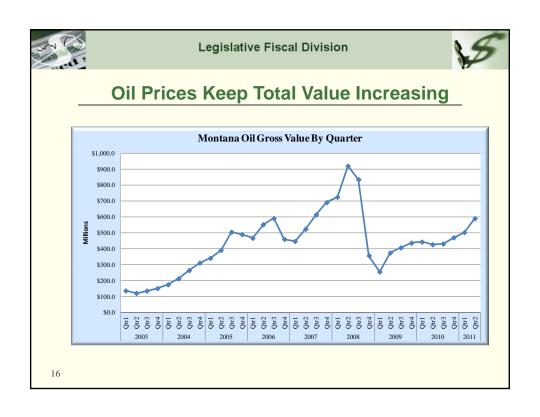


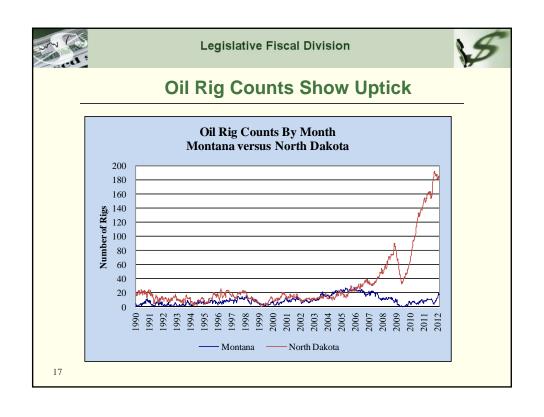
Corporation License Tax

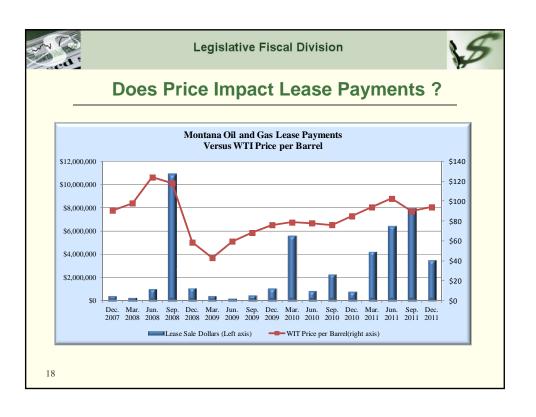
Corporation License Tax Comparison						
	1/31/2011	1/31/2012		Percent		
Revenue Code & Description	Fiscal 2011	Fiscal 2012	Difference	Change		
510501 Corporation Tax	6,703,850.37	6,750,278.49	46,428.12	0.69%		
510505 Corporation Tax Estimated Paym	50,230,089.04	57,462,247.11	7,232,158.07	14.40%		
510502 Corporation Tax Refunds	(11,849,832.41)	(7,988,001.22)	3,861,831.19	-32.59%		
510503 Corporation Tax-Audit Collect.	7,269,186.00	18,650,153.00	11,380,967.00	156.56%		
Corporation Tax Refunds Adjustment	<u>0.00</u>	0.00	<u>0.00</u>	0.00%		
Totals	\$52,353,293.00	\$74,874,677.38	\$22,521,384.38	43.02%		
Percent of Actual/Estimated	43.98%	65.06%				

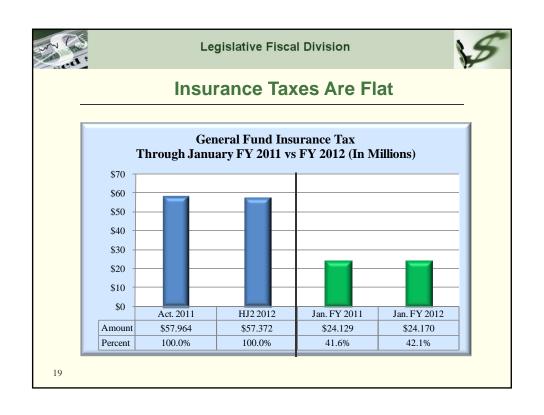


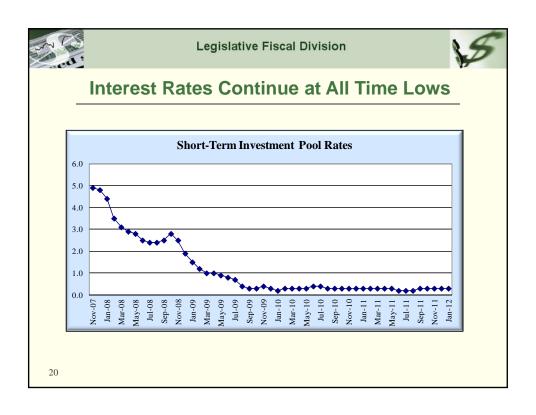


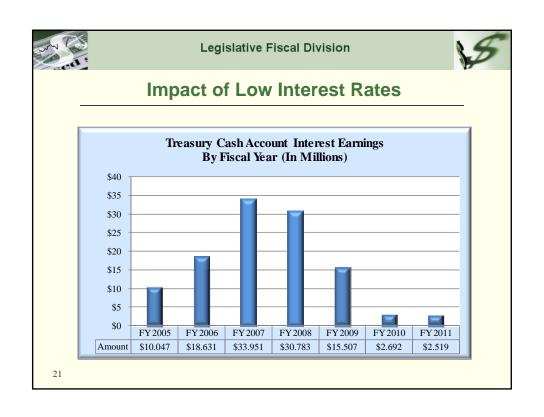


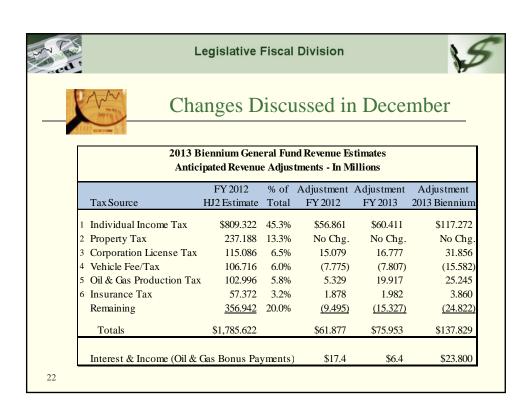














Legislative Budget - General Fund Outlook						
Figures in Millions						
	2011	2013				
	Biennium	Biennium				
Beginning Fund Balance	\$396.334	\$343.762				
Revenue						
HJ2 Revenue Estimate	3,409.703	3,638.761				
Anticipated Adjustments	-	137.829				
Total Funds Available	\$3,806.037	\$4,120.353				
Disbursements						
General Appropriations - HB2	3,273.726	3,249.690				
Statutory Appropriations	340.721	379.702				
Transfers	135.516	30.020				
Other Appropriations	-	4.206				
Supplementals	-	29.614				
Feed Bill	-	12.478				
Reversions	(285.936)	(12.069)				
Total Disbursements	\$3,464.027	\$3,693.641				
Fund Balance Adjustments	1.752	-				
Ending Fund Balance	\$343.762	\$426.712				

